

Product Information NCS-M

FOOD

Capacitive Limit Switch Food NCS-M



Application / Specified Usage

• Limit detection of fluid also with low or no water content like syrup, fruit concentrates, alcohols und oils with a dielectric constant ε_r (Dk) ≥ 2

Application Examples

- · Limit detection in vessels or pipes
- · Product monitoring in pipes
- · Pump/dry running protection
- · Detection of syrup and fruit concentrate

Hygienic Design / Process Connection

- · Flow optimized, hygienic and easy sterilizable installation by sleeve EMZ-132 or build-in system EHG-.../1/2".
- · CIP- / SIP-cleaning up to 143 °C / max. 120 minutes
- · Product contacting materials compliant to FDA
- · Sensor made of stainless steel, sensor tip made of PEEK
- Additional process connections:
 Tri-Clamp, dairy flange (DIN 11851), DRD, Varivent, APV, BioControl
- · Conforming to 3-A Sanitary Standard

Features

- · Compact installation size
- · No adjustment necessary
- · Capacitive measuring principle
- · Independent of the medium conductivity
- · Insensitive to foam and adherence
- · Very short response time (< 100 ms)
- · By using M12 angular connector, self-adjusting to "PG" label of CLEANadapt system.

Authorizations





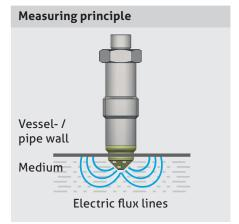




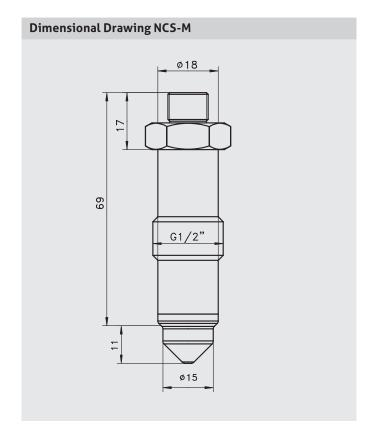
Measuring Principle

The capacity of a capacitor is affected by 3 factors: **Distance** and **size of the electrodes** as well as the **kind of fluid (medium)** between the electrodes. Using the capacitive sensors only the kind of medium is of interest.

The electrode of the sensor and surface of tank can be seen as capacitor, the medium as dielectric fluid. Caused by the higher Dk-value of the medium compared to air the capacity increases if the sensor is covered with the medium. The change of capacity is evaluated by electronics and converted into a corresponding switching order. This functional principle requires that the sensor tip is completely covered with medium. That way the sensor is insensitive to foam and adherences.



Specification			
Process Connection	thread tightening torque	G1/2" CLEANadapt combined with Anderson-Negele weld-in sleeves, build-in systems, adapter sleeves max. 10 Nm	
Materials	connection piece sensor tip	stainless steel 1.4305 (303) PEEK (FDA approval number 21 CFR 177.2415)	
Surface Quality		R _a ≤ 0.8 μm	
Weight		арргох. 100 g	
Operating Pressure		max. 10 bar	
Protection Class		IP 69 K	
Electrical Connection	cable connection	M12-plug, stainless steel 1.4305 (303)	
Supply		1632 V DC	
Output		PNP (active 50 mA, short-circuit-proof)	
Response Time	optional	арргох. 1 s approx. 100 ms	
Measuring Range	NCS-M-11 NCS-M-12	Dk ≥ 20 Dk ≥ 2	
Temperature Range	ambient process CIP-/ SIP-cleaning	070 °C -10+115 °C 143 °C max. 120 minutes	



Electrical Connection				
M12-plug	High active	Low active		
4 3	1: +24 V DC 3: 0 V 4: Output	1: 0 V 3: +24 V DC 4: Output		

2

Installation FOOD

Conventional Usage

3

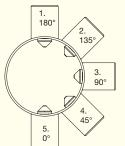


- · Not suitable for applications in explosive areas.
- · Not suitable for applications in safety-relevant equipments (SIL).

Mechanical Connection/Installation in Pipes



To guarantee a definite function, the sensor tip must be completely covered by the medium! A minimum filling level in the pipe is necessary to ensure that the sensor operates. This varies according to the mounting position:



for position 1: 100 %

for position 2: ca. 92 %

for position 3: ca. 60 %

for position 4: ca. 30 %

for position 5: min. 11 mm

Ideal installation as high alarm in horizontal lines; ensures that isolation of sensor tip by air bubble is prevented.

Ideal installation as low alarm in horizontal lines; ensures that sensor tip is not covered with residues of medium.

- · Use Negele CLEANadapt system for safe operation of measuring point!
- · Attention: The maximum tightening torque for mounting is 10 Nm!
- · Use a welding mandril for correct installation of CLEANadapt weld-in fittings. Please pay attention to the weld-in and installation details in the CLEANadapt product information (chapter one).
- \cdot Do not use non-conducting sealants such as PTFE (Teflon) or similar.

Conditions for a measuring point according to 3-A Sanitary Standard 74-06



- \cdot The sensors NCS-M conforming to the 3-A Sanitary Standard.
- The Sensors are designed for CIP-/ SIP-cleaning. Maximum 143 °C / 120 minutes.
- Only with the build-in system CLEANadapt (EMZ, EMK, EHG with pipe diameter > DN25, ISO 20 and 1", Adapter AMC and AMV) allowed.
- · Using the weld in sleeve EMZ, EMK the weld must comply to the requirements of the current 3-A Sanitary Standard.
- · Mounting position, self draining and the position of the leackage hole must be in accordance to current 3-A Sanitary Standard.

Cleaning / Maintenance



 In case of using pressure washers, dont't point nozzle directly to electrical connections!

Transport / Storage



- · No outdoor storage
- · Dry and dust free
- · Not exposed to corrosive media
- · Protected against solar radiation
- · Avoiding mechanical shock and vibration
- · Storage temperature 0...40 °C
- · Relative humidity max. 80 %

Reshipment



- Sensors shall be clean and must not be contaminated with dangerous media!
- Use suitable transport packaging only to avoid damage of the equipment!

Standards and Guidelines



You have to comply with applicable regulations and directives.

Advice to Conformity



Applicable guidelines:
 Electromagnetic compatibility 2004/108/EC

- The accordance with applicable EU-guidelines is confirmed with CE-labeling of the device.
- · You have to guarantee the compliance of all guidelines applicable for the entire equipement.

Disposal



- This instrument is not subject to the WEEE directive 2002/96/EC and the respective national laws.
- Pass the instrument directly on to a specialised recycling company and do not use the municipal collecting points.

NCS-M-11 (version with standard measurement range, fix adjustement to Dk ≥ 20; process connection CLEANadapt G1/2" hygienic) (version with enhanced measurement range for critical media (e.g. Oil, Fat, ...), fix adjustement to Dk ≥ 2; process connection CLEANadapt G1/2" hygienic) Response time X (standard, response time approx. 1 s) S (response time approx. 100 ms) NCS-M-11/ S